TELEDYNE PRINCETON INSTRUMENTS Everywhereyoulook[™]

Part of the Teledyne Imaging Group



PyLoN: 1300

The PyLoN: 1300 is a controllerless, cryogenically-cooled CCD camera designed for quantitative scientific imaging applications demanding the highest possible sensitivity. Princeton Instruments has completely redesigned the industry-leading VersArray: 1300/LN camera to eliminate the external controller, increasing experimental flexibility while further improving the ultralow noise electronics. Liquid nitrogen cooling virtually eliminates dark current. PyLoN features ADC rates from **50 KHz to 4 MHz**, with digital bias stabilization and correlated double sampling for decreased read noise and improved linearity. Additionally, Princeton Instruments' exclusive eXcelon® technology delivers the highest responsivity from the UV to the NIR while suppressing etaloning that occurs in standard back-illuminated CCDs.

FEATURE	BENEFITS				
eXcelon technology	Increases detector sensitivity while suppressing etalon interference fringes observed in the NIR with conventional back-illuminated devices.				
1340 x 1300 imaging array, 20 μm x 20 μm pixels	Proprietary format with 26.8 x 26.0 mm large field of view; 20 µm pixel size offers the optimal combination of high resolution and dynamic range.				
Cryogenic cooling to -120°C, using liquid nitrogen	Effectively eliminates dark charge, permitting acquisition times from milliseconds to hours.				
Single fused silica vacuum window	Minimizes reflection losses from UV to IR; Optional AR coatings & wedge windows are available.				
Optional UV phosphor coatings	Extends CCD sensitivity to below 200 nm.				
TTL input and output	Allows external control of and triggering by lasers and other devices.				
Dual amplifiers with software-selectable system gains	High sensitivity amplifier reduces read noise floor for weak signals; High capacity amplifier increases dynamic range.				
Kinetics & Custom Sensor modes	Standard on all PyLoN cameras, Kinetics mode allows microsecond-resolved kinetic spectr acquisition, while Custom Sensor mode increases control over the camera readout.				
Data acquisition rates of 50 kHz to 4 MHz	Use low speed for lowest system noise, high speed for rapid image acquisition.				
Optional end-on and all-directional dewar mounts	Allows for easy and flexible camera positioning.				
GigE data interface	Reliable data transmission over 50 m for remote operation.				
Optional: LightField [®] (for Windows 8/7, 64-bit) Or WinView/Spec (for Windows 8/7/XP, 32-bit)	Flexible software packages for data acquisition, display and analysis; LightField offers intuitive, cutting edge user interface, IntelliCal [®] and more.				
PICAM (64-bit) / PVCAM (32-bit) software development kits (SDKs)	Compatible with Windows 8/7/XP, and Linux; Universal programming interfaces for easy custom programming.				

Applications: Astronomy, Chemiluminescence, Bioluminescence, Phosphor Imaging, Ultra-low light Imaging and Spectroscopy

Page 1 of 6 PyLoN: 1300 e<mark>X</mark>celon Rev. N3

TELEDYNE PRINCETON INSTRUMENTS Everywhereyoulook™

Part of the Teledyne Imaging Group

SPECIFICATIONS

	PyLoN: 1300BR Back-illuminated, deep depletion CCD. High QE in the NIR with minimal etaloning.		PyLoN: 1300B_eXcelon Back-illuminated CCD with eXcelon technology. Enhanced QE in the UV and the NIR with low etaloning.			PyLoN: 1300B Back-illuminated CCD. Highest QE in the visible with low dark current. Subject to etaloning in the NIR.		PyLo	PyLoN: 1300F Front-illuminated CCD. Affordable technology for moderate light level applications. No etaloning.	
Features								e Affordal for mo level ap		
Typical dark current @ -120°C (e ⁻ /pixel/hour) *	0.3		0.3			0.3			0.3	
Readout Speed	50 KHz	100 KH	z	200 KHz	500	KHz	1 MHz	2 MHz	4 MHz	
Typical Noise** (e-)	3.25	4.00	4.50		6.	15	6.40	15.5	26.5	
Operating temperature	-70°C to -120°C with ±0.05°C thermostating precision									
CCD format	1340 x 1300, 20 μm x 20 μm pixels with 100% fill factor									
lmaging area	26.8 x 26.0 mm (optically centered)									
Spectrometric well capacity: High Sensitivity High Capacity	300 ke ⁻ (typical), 250 ke ⁻ (min) 1 Me ⁻ (typical), 750 ke ⁻ (min)									
ADC rates	50, 100, 200, 500 kHz and 1, 2, 4 MHz; 16 bits									
Non-linearity	< 1% @ 100 kHz									
Vertical shift times	32 µsec/row (programmable)									
Analog gain (typical)	1, 2, 4 e ⁻ /ADU (high sensitivity); 4, 8, 16 e ⁻ /ADU (high capacity)									
Data interface	Gigabit Ethernet									
I/O signals	Trigger In, TTL Out, Readout Monitor, Expose Monitor, Shutter Monitor									
Optical mount	Princeton Instruments' Acton spectrometer adapter with optional 40 mm shutter									
Operating environment	+5°C to +30°C, non-condensing atmosphere									
Certification	CE									
Dimensions Weight	14.6 inches (371 mm) x 8.2 inches (208 mm) x 10.5 inches (267 mm) (H x W x D) Approximately 10 lbs (4.5 kg)									

* Limited by cosmic ray background ** High sensitivity amplifier

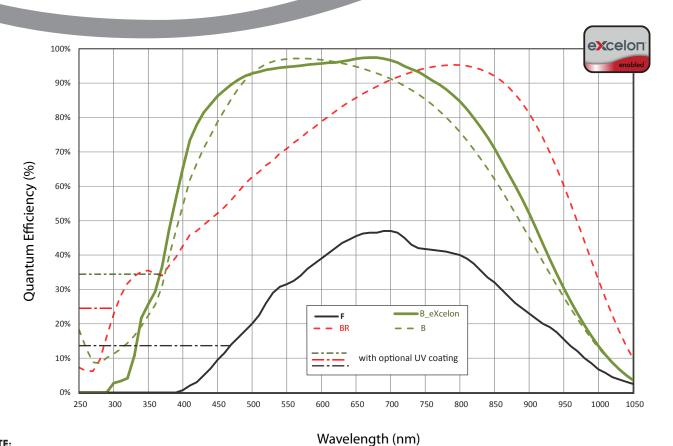
All specifications are subject to change

READOUT TIME

Binning	@ 4 MHz
1 x 1	490 ms
2 x 2	250 ms
4 x 4	144.5 ms
8 x 8	93.5 ms

TELEDYNE PRINCETON INSTRUMENTS Everywhereyoulook[™]

Part of the Teledyne Imaging Group



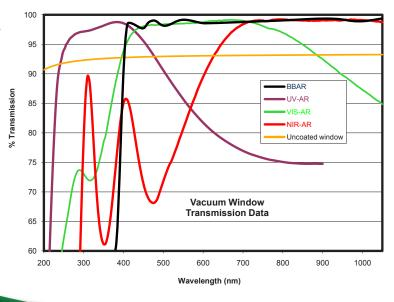
NOTE:

Graph shows typical Quantum Efficiency (QE) data measured at $+ 25^{\circ}$ C. QE decreases at normal operating temperatures. For the best results for your application, please discuss the specific parameters of your experiment with your sales representative.

VACUUM WINDOW AR COATINGS

NOTE:


Standard anti-reflection (AR) coatings shown. Custom AR coatings and wedge window options are also available. Contact your local sales representative for more information.



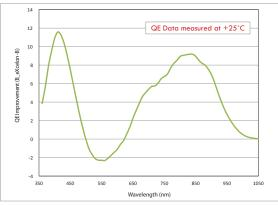
TELEDYNE PRINCETON INSTRUMENTS Everywhereyoulook[™]

Part of the Teledyne Imaging Group

eXcelon Performance

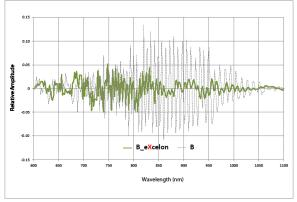


QE Improvement (B_eXcelon vs. B)



B_eXcelon provides superior QE over the standard back illuminated ("B") version in the UV-NIR range.

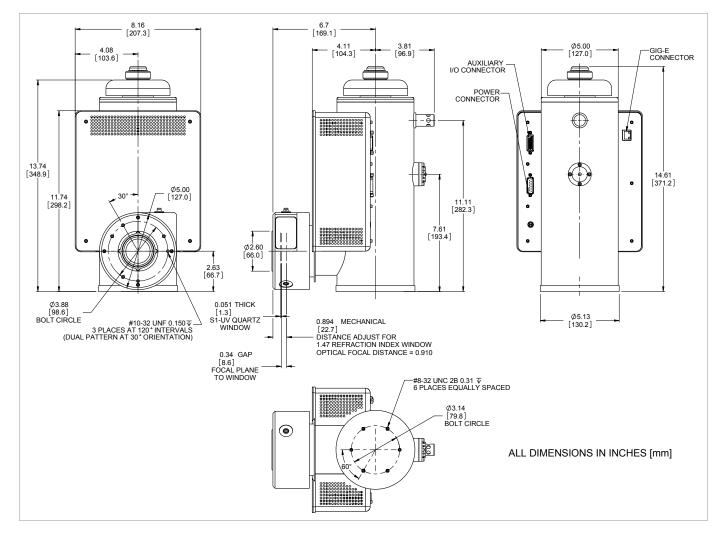
Etalon Oscillations (B_eXcelon vs. B)



B_eXcelon provides significantly lower etaloning (unwanted fringes) compared to standard back illuminated ("B") version.

TELEDYNE PRINCETON INSTRUMENTS Everywhereyoulook™

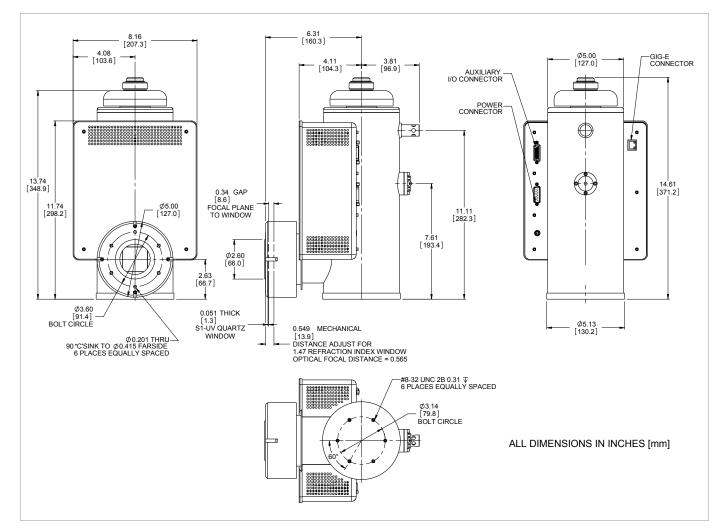
Part of the Teledyne Imaging Group



PyLoN with 40 mm shutter

Page 5 of 6 PyLoN: 1300 eXcelon Rev. N3 TELEDYNE PRINCETON INSTRUMENTS Everywhereyoulook™

Part of the Teledyne Imaging Group



PyLoN without shutter

Teledyne Princeton Instruments | Main Office- (USA) Tel: +1 609.587.9797 | pi.info@teledyne.com Visit the Princeton Instruments website to find a representative in your area.